

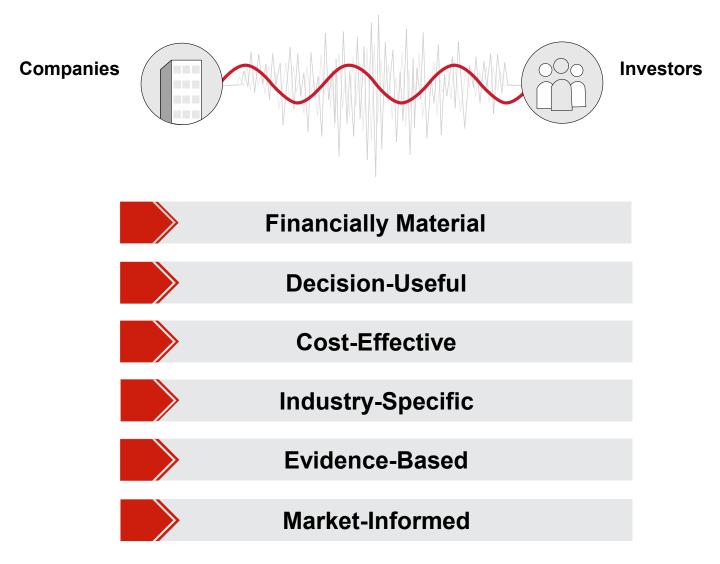
SASB XBRL Taxonomy

December 15th, 2020 Webinar: Automating Sustainability Data with XBRL

Prepared for Webinar Participants

SASB Cuts through the Noise

SASB standards are created for the market, by the market





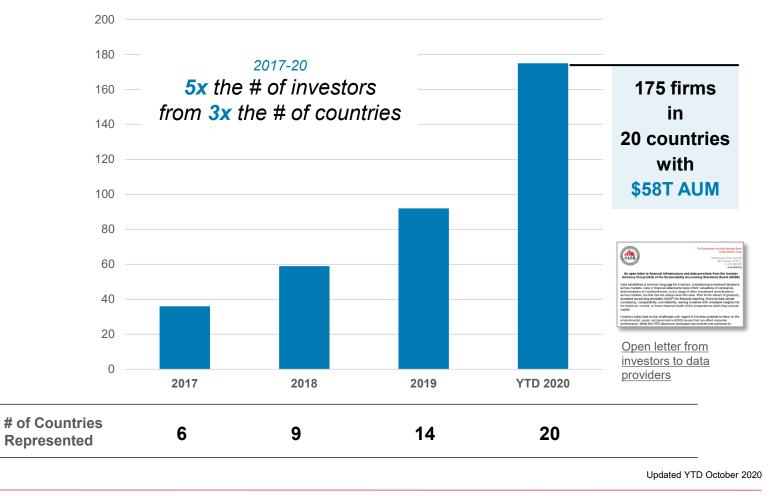
Momentum: International Investor Support for SASB Standards

Dramatic increase in investors around the world using and licensing the

SASB standards, representing ~\$58T in AUM

Investor Supporters

of SASB Alliance/Investor Advisory Group Members and Licensees



SASB

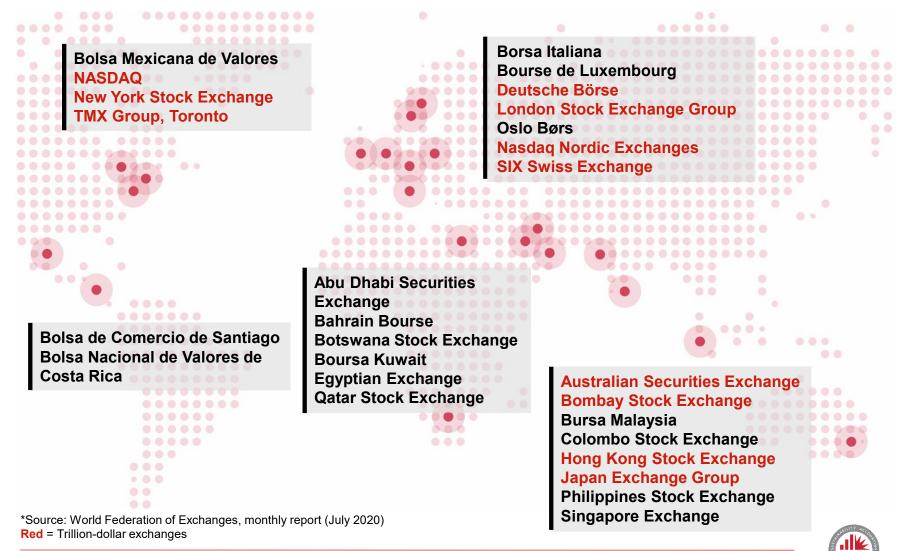
© SASB

Regulatory Initiatives

Canada	China	EU (NFRD Consultation)	IFRS (Consultation)	
 Regulator: Ontario Securities Commission Scope of Companies: TSX issuers Sustainability Factors: Material ESG information Standards?: Use of SASB and/or TCFD Consultation underway 	 Regulator: China's Securities Regulatory Commission (CSRC) Scope of companies: Listed companies Sustainability Factors: Disclosure of social responsibility-related information. Standards? No information available Additional requirements in development 	 Regulator: EU Commission Scope of companies: Considering expansion of scope to include non- listed companies and SMEs. Sustainability Factors: Considering expanding scope to include multiple ESG factors Standards? Appetite for EU-specific standard EFRAG Project Taskforce report expected in Q1 2021 	 Proposed establishment of a Sustainability Standards Board which would operate alongside the IASB (for financial accounting standards). Build a conceptual framework to guide its work Focus on climate-risk disclosure of financially material information Consultation underway 	
India	IOSCO	Japan	New Zealand	
 Regulator: The Securities and Exchange Board of India Scope of companies: Top 100 listed companies Sustainability Factors: Corporate responsibility information Standards? Referenced but not considered for use in reporting requirements Consultation underway on format for reporting; industry agnostic KPIs; 	 The International Organisation of Securities Commissions has acknowledged its role in sustainability information. Actively looking at its role to facilitate development of a globally accepted solution, like the role it played in the development of IFRS 	 Regulator: Ministry of Environment, Trade, and Industry Scope of Companies: All companies Sustainability Factors: Climate-risk disclosure based on Guidance for Climate-related Financial Disclosures (TCFD Guidance) Use of TCFD Recommendations; guidance notes that SASB tools can support implementation. 	 Regulator: Financial Markets Authority Scope of companies: All registered banks, credit unions, and building societies with total assets of more than \$1 billion Sustainability Factors: Climate-risk based on guidelines (TBD) Standards?: TCFD recommendation used to meet requirements Requires approval by parliament 	
Philippines	Taiwan	United Kingdom	United States	
 Regulator: Securities and Exchange Commission (SEC) Scope of companies: All listed companies Sustainability Factors: Disclosure of economic, environmental and social aspects based on "Sustainability Reporting Guidelines for Publicly Listed Companies" Standards?: SASB, GRI, TCFD, and IIRC can be used to meet requirements 	 Regulator: Taiwan's Financial Supervisory Commission Scope of companies: Listed companies Sustainability factors: ESG disclosure based on "Corporate Governance Roadmap 3.0" Standards?: Calls for use of SASB and TCFD in meeting requirements In final stage of consultation 	 Regulator: Financial Conduct Authority; UK Financial Regulatory Authority Scope of companies: listed commercial & UK-registered companies Sustainability Factors: Climate-risk Standards?: Application of TCFD Recommendations using SASB standards (to be phased in between 2020-2025); 	 Regulator: Securities and Exchange Commission Scope of Companies: All listed companies Sustainability Factors: Human capital management Standards? Principles-based rule; does not preclude use of standards. 	

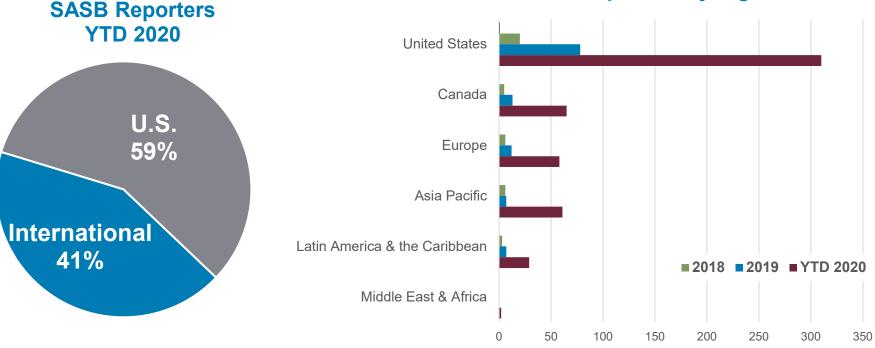
65% of "Trillion Dollar" exchanges reference use of SASB to meet requirements

27 Exchanges referencing SASB represent \$62T in market capitalization



Rapidly Growing Number of SASB Reporters

324% Growth in SASB Reporters (YTD: 2020)



Growth in SASB Reporters by region

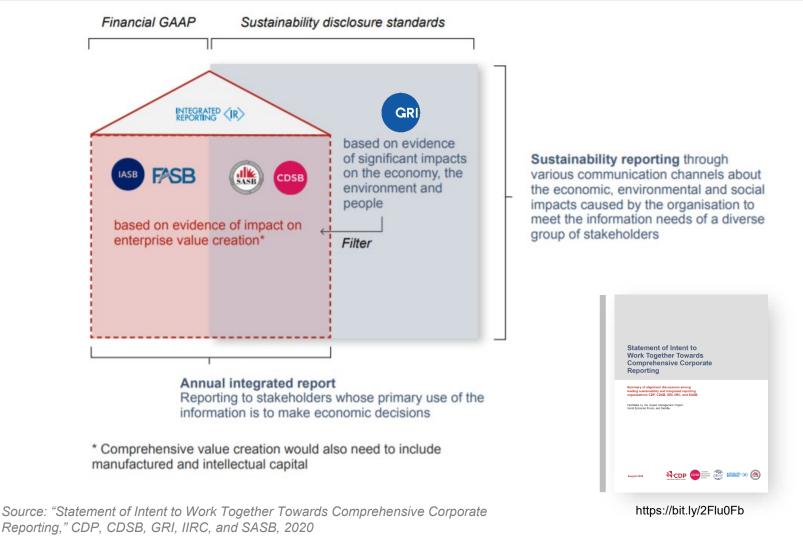
- 497 SASB reporters year-to-date in 2020
- 117 SASB reporters in 2019

© SASB



Towards a Comprehensive Global Corporate Reporting System

Sustainability GAAP as a complement to Financial GAAP





Industries Grouped by Resource Intensity & Sustainability Impacts

Sustainable Industry Classification System (SICS®): 77 industries within 11 sectors



Consumer Goods

- Apparel, Accessories & Footwear
- Appliance Manufacturing
- Building Products & Furnishings
- E-Commerce
- Household & Personal Products
- Multiline and Specialty Retailers & Distributors
- Toys & Sporting Goods

Extractives & Minerals Processing

- Coal Operations
- Construction Materials
- Iron & Steel Producers
- Metals & Mining
- Oil & Gas Exploration & Production
- Oil & Gas Midstream
- Oil & Gas Refining & Marketing
- Oil & Gas Services

8

- Financials
- Asset Management & Custody Activities
- Commercial Banks
- Consumer Finance
- Insurance
- Investment Banking & Brokerage
- Mortgage Finance
- Security & Commodity Exchanges



Food & Beverage

- Agricultural Products
- Alcoholic Beverages
- Food Retailers & Distributors
- Meat, Poultry & Dairy
- Non-Alcoholic Beverages
- Processed Foods
- Restaurants
- Tobacco

Health Care

- Biotechnology & Pharmaceuticals
- Drug Retailers
- Health Care Delivery
- Health Care Distributors
- Managed Care
- Medical Equipment & Supplies

Infrastructure

- Electric Utilities & Power Generators
- Engineering & Construction Services
- Gas Utilities & Distributors
- Home Builders
- Real Estate
- Real Estate Services
- Waste Management
- Water Utilities & Services

Renewable Resources & Alternative Energy

- Biofuels
- Forestry Management
- Fuel Cells & Industrial Batteries
- Pulp & Paper Products
- Solar Technology & Project Developers
- Wind Technology & Project Developers

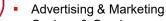


Resource Transformation

- Aerospace & Defense
- Chemicals
- Containers & Packaging
- Electrical & Electronic Equipment
- Industrial Machinery & Goods



Services



- Casinos & Gaming
- Education
- Hotels & Lodging
- Leisure Facilities
- Media & Entertainment
- Professional & Commercial Services



Technology & Communications

- Electronic Manufacturing Services & Original Design Manufacturing
- Hardware
- Internet Media & Services
- Semiconductors
- Software & IT Services
- Telecommunication Services



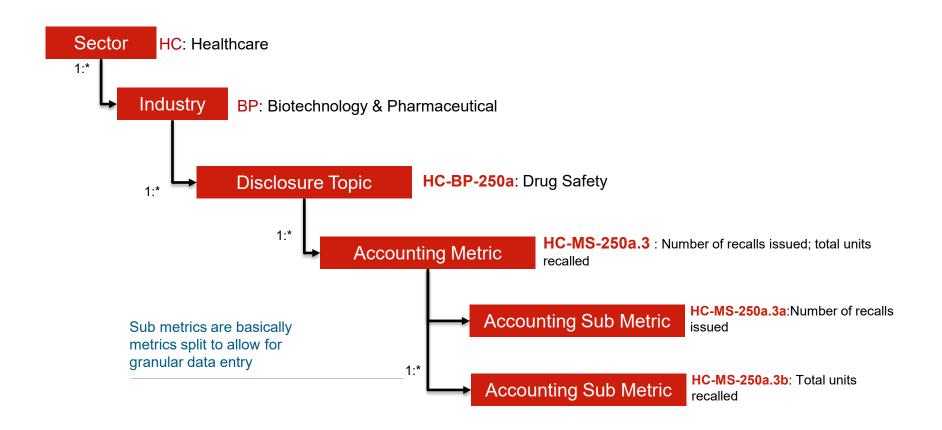
Transportation

- Air Freight & Logistics
- Airlines
 - Auto Parts
 - Automobiles
 - Car Rental & Leasing
 - Cruise Lines
- Marine Transportation
- Rail Transportation
- Road Transportation



SASB Taxonomy & Codes

SASB standards are industry specific





© 2015 SASB™

Biotechnology & Pharmaceutical Industry Metrics

SUSTAINABILITY DISCLOSURE TOPICS & ACCOUNTING METRICS

Table 1. Sustainability Disclosure Topics & Accounting Metrics

TOPIC	ACCOUNTING METRIC	CATEGORY	UNIT OF MEASURE	CODE	TOPIC	ACCOUNTING METRIC	CATEGORY	UNIT OF MEASURE	CODE
	Discussion, by world region, of management process for ensuring quality and patient safety during clinical trials	Discussion and Analysis	n/a	HC-BP-210a.1		Number of FDA enforcement actions taken in response to violations of current Good Manufacturing Practices (cGMP), by type ³	Quantitative	Number	HC-BP-250a.
Safety of Clinical Trial Participants	Number of FDA Sponsor Inspections related to clinical trial management and pharmacovigilance that resulted in: (1) Voluntary Action Indicated (VAI) and (2)	Quantitative	Number	HC-BP-210a.2		Description of methods and technologies used to maintain traceability of products throughout the supply chain and prevent counterfeiting	Discussion and Analysis	n/a	HC-BP-260a.
	Official Action Indicated (OAI) Total amount of monetary losses as a result of		Reporting		Counterfeit Drugs	Discussion of process for alerting customers and business partners of potential or known risks associated with counterfeit products	Discussion and Analysis	n/a	HC-BP-260a.
	legal proceedings associated with clinical trials in developing countries ²	Quantitative	currency	HC-BP-210a.3		Number of actions that led to raids, seizure, arrests, and/or filing of criminal charges	Quantitative	Number	HC-BP-260a
	Description of actions and initiatives to promote access to health care products for	Discussion and				related to counterfeit products	quantatie		
Access to Medicines	priority diseases and in priority countries as defined by the Access to Medicine Index	Analysis	n/a	HC-BP-240a.1	Ethical	Total amount of monetary losses as a result of legal proceedings associated with false marketing claims ⁴	Quantitative	Reporting currency	HC-BP-270a.
	List of products on the WHO List of Prequalified Medicinal Products as part of its Prequalification of Medicines Programme	Discussion and Analysis	n/a	HC-BP-240a.2	Marketing	Description of code of ethics governing promotion of off-label use of products	Discussion and Analysis	r/a	HC-BP-270a.
_	(PQP)					Discussion of talent recruitment and retention	Discussion and		110 00 000-
Affordability & Pe Pricing Pre Pricing Pe	Number of settlements of Abbreviated New Drug Application (ANDA) litigation that				Employee	efforts for scientists and research and development personnel	Analysis	n/a	HC-BP-330a.
	involved payments and/or provisions to delay bringing an authorized generic product to market for a defined time period	Quantitative	Number	HC-BP-240b.1	0b.1 Recruitment, Development & Retention	(1) Voluntary and (2) involuntary turnover rate for: (a) executives/senior managers, (b) mid- level managers, (c) professionals, and (d) all	Quantitative	Rate	HC-BP-330a.
	Percentage change in: (1) average list price and (2) average net price across U.S. product	Quantitative	Percentage (%)	HC-BP-240b.2		others Percentage of (1) entity's facilities and (2) Tier I			
		tfolio compared to previous year			Supply Chain	suppliers' facilities participating in the Rx-360 International Pharmaceutical Supply Chain	Quantitative	Percentage (%)	HC-BP-430a.1
	Percentage change in: (1) list price and (2) net price of product with largest increase compared to previous year	Quantitative	Percentage (%)	HC-BP-240b.3	Management	Consortium audit program or equivalent third- party audit programs for integrity of supply chain and ingredients	Quantitative		
Drug Safety	List of products listed in the Food and Drug Administration's (FDA) MedWatch Safety Alerts for Human Medical Products database	Discussion and Analysis	n/a	HC-BP-250a.1	Business Ethics	Total amount of monetary losses as a result of legal proceedings associated with corruption and bribery ⁵	Quantitative	Reporting currency	HC-BP-510a.
	Number of fatalities associated with products as reported in the FDA Adverse Event Reporting System	Quantitative	Number	HC-BP-250a.2		Description of code of ethics governing interactions with health care professionals	Discussion and Analysis	n/a	HC-BP-510a.
	Number of recalls issued, total units recalled	Quantitative	Number	HC-8P-250a.3					
	Total amount of product accepted for take- back, reuse, or disposal	Quantitative	Metric tons (t)	HC-BP-250a.4					



SASB Reporters: Most common use case

SASB Table in a Sustainability Report

SUSTAINABILITY ACCOUNTING STANDARDS BOARD (SASB) SASB is an independent, private sector standards-setting organization dedicated to enhancing the efficiency of the capital markets by fostering high-quality disclosure of material sustainability information that meets investor needs. The table below cross-references the SASB accounting metrics with where that information can be found in NIKE's FY16/17 Sustainable Business Report (SBR) and Sustainability Website. TOPIC ACCOUNTING METRIC CATEGORY UNIT OF MEASURE CODE DATA REFERENCE MANAGEMENT OF Description of processes to N/A CN0501-01 SBR: <u>Chemistry</u> (Measure: 100% compliance with NIKE RSL) CHEMICALS IN PRODUCTS and Analysis maintain compliance with restricted substances regulations Approach to Chemistry Chemistry Playbook Description of processes to assess and manage risks associated with chemicals in products N/A CN0501-02 and Analysi GENERAL MOTORS RAW MATERIAL N/A CN0501-03 Disc and social risks associated with sourcing priority materials SOURCING & INNOVATION and Analysi stage of raw materials third-Percentage (%) CN0501-04 Materials **Sustainability Accounting** ified to an envir by weight Cetten

Organ

 BCI Polyeste

Corrugate • Recyc Rubber • Env

Foam

Standards Board (SASB) Index

UNITED STATES
SECURITIES AND EXCHANGE COMMISSION
Washington, D.C. 20549
Form 10-K
(Mark One)
_
ANNUAL REPORT PURSUANT TO SECTION 13 OR 15(d) OF THE SECURITIES EXCHANGE ACT OF 1934
For the fiscal year ended December 31, 2019
or
TRANSITION REPORT PURSUANT TO SECTION 13 OR 15(d) OF THE SECURITIES EXCHANGE ACT OF 1934
For the transition period from to
Commission File Number 001-36243
Hilton Worldwide Holdings Inc.

The following table reflects the key sustainability metrics for our managed, owned and leased properties, as well as recommendations of the Sustainability Accounting Standards Board within their Hotel & Lodging and Restaurant Standards:

(Exact name of registrant as specified in its charter)

	Year Ended December 31,				
Metric	2019	2018	2017		
Energy Management					
Total energy consumed, in gigajoules per square meter ⁽¹⁾	1.03	1.06	1.08		
Percent total energy from grid electricity	53.8	54.0	48.8		
Carbon Emissions					
Total emissions (Scope 1 and 2), in metric tons CO ₂ e per square meter ⁽¹⁾⁽²⁾	0.101	0.104	0.10		
Water Management					
Amount withdrawn, in cubic meters per square meter ⁽¹⁾	2.35	2.42	2.46		
Amount consumed, in cubic meters per square meter ⁽¹⁾	0.586	0.605	0.615		
Percent in regions with high or extremely high baseline water stress ⁽³⁾	32	33	33		
Waste Management ⁽⁴⁾					
Amount generated, in metric tons per square meter ⁽¹⁾	0.0080	0.0084	0.0087		
Percent diverted from landfills	34.8	33.4	32.0		

Absolute consumption presented in the following table increased as a result of an 11.7 percent increase in the total floor area of Hilton's managed, owned and leased properties, from 2 million square meters as of December 31, 2017 to 23.9 million square meters as of December 31, 2019.

	Metric	Category	Unit of Measure	Code	Response/Comment
Activity Metrics	Number of vehicles manufactured	Quantitative	Number	TR-AU-000.A	7,332,373
	Number of vehicles sold	Quantitative	Number	TR-AU-000.8	7,718,000 (2019 10-K page 2)
Торіс	Metric	Category	Unit of Measure	Code	Response/Comment
Product Safety	Percentage of vehicle models rated by NCAP programs with an overall 5- star safety rating, by region	Quantitative	Percentage (%) of rated vehicles	TR-AU-250a.1	L/5 – 57% China – 83% Australiasia – 100% South Korea – 67% Asean Region – 50%
	Number of safety-related defect complaints, percentage investigated	Quantitative	Number, Percentage (%)	TR-AU-250a.2	There were 4,755 submissions to our internal Speak Up For Safety program in 2019. All submissions are investigated.
	Number of vehicles recalled	Quantitative	Number	TR-AU-250a.3	8.58 million
Labor Practices	Percentage of active workforce covered under collective-bargaining agreements	Quantitative	Percentage (%)	TR-AU-310a.1	64% global
	Number of (1) work stoppages and (2) total days idle	Quantitative	Number, Days	TR-ALI-310a.2	Our collective bacquining agreement with the United Auto Verkers (LWW speed on inspertners 72,209). The UWW werk on strike September 16, 2019, Causing subsequent stoppages to most which genotation and parts distillution ancores our most windle genotation and parts distillution ancores our stops resulting in a cumulative loss of 133,600 work, dag. For more information on the cause of the stoppage, impact on production and corrective actions taken, see 2019 10-K, page Z3.



inability standard,

Taxonomy Deep Dive

Link Role All Link Role All Element order System id (all) Image: Severage - Food Retailers & Distributors (FB-FR) Image: Severage - Meak, Poultry & Dairy (FB-MP) Image: Severage - Non-Alcoholic Beverages (FB-NB) Image: Severage - Restaurants (FB-RN) Image: Severage - Restauran	le Tvpe List Arcrole T	/	nt Declaration Table	Query Table	Table Li	nk Generic Resource	Table Dimen	sion
All Element order All Flood & Beverage - Food Retailers & Distributors (FB-FR) Food & Beverage - Meat, Poultry & Dairy (FB-MP) Food & Beverage - Non-Alcoholic Beverages (FB-NB) Food & Beverage - Processed Foods (FB-FF) Food & Beverage - Restaurants (FB-RN) Food & Beverage - Restaurants (FB-RN) Food & Beverage - Restaurants (FB-RN) Food & Beverage - Robacco (FB-TB) Food & Beverage - Restaurants (FB-RN) Food & Beverage - Robacco (FB-TB) Food & Beverage - Robacco (FB-RD) Food & Beverage - Ro	Presentation Link Definition Link Calculation Link Lab				Link	Reference Link	Content Model	
All order system id (all) Element order system id (all) Food & Beverage - Food Retailers & Distributors (FB-FR)	ole All						~ ⊟	8
Image: Source (a) Source (a) Image: Source (b) Source (b) Image: Source (c) Source (c) Image: Source (c) Source (c) <t< td=""><td>All</td><td></td><td></td><td></td><td></td><td></td><td>~</td><td></td></t<>	All						~	
Food & Beverage - Meat, Poultry & Dairy (FB-MP) Food & Beverage - Non-Alcoholic Beverages (FB-NB) Food & Beverage - Processed Foods (FB-PF) Food & Beverage - Restaurants (FB-RN) Food & Beverage - Tobacco (FB-TB) Food & Beverage - Tobacco (FB-TB) Food & Beverage - Tobacco (FB-TB) Food & Beverage - Restaurants (FB-RN) Food & Beverage - Restaurants Food & Bevera	ent				order	system id (all)		
Food & Beverage - Processed Foods (FB-PF) Food & Beverage - Restaurants (FB-RN) Food & Beverage - Tobacco (FB-TB) Food & Beverage - Tobacco (FB-TB) Health Care - Biotechnology & Pharmaceuticals (HC-BP) Select of Clinical Trial Participants Disclosure [Abstract] Safety of Clinical Trial Participants Safety Disclosure [Abstract] Safety Of Clinical Trial Participants Safety Disclosure [Abstract] Safety Disclosure [Abstract] Safety Of Clinical Trial Participants Safety	Food & Beverage - Food Re	tailers & Distributors (FB-	FR)					-
Food & Beverage - Processed Foods (FB-FF) Food & Beverage - Restaurants (FB-RN) Food & Beverage - Tobacco (FB-TB) Food & Beverage - Tobacco (FB-TB) Health Care - Biotechnology & Pharmaceuticals (HC-BP) So Biotechnology & Pharmaceuticals Industry [Abstract] So Biotechnology & Pharmaceuticals Industry, Accounting Metrics [Abstract] So Biotechnology & Pharmaceuticals Industry [Abstract] So Biotechnology & Pharm								
Food & Beverage - Restaurants (FB-RN) Food & Beverage - Tobacco (FB-TB) Food & Health Care - Biotechnology & Pharmaceuticals Industry (Abstract] Food & Health Care - Biotechnology & Pharmaceuticals Industry (Abstract] Food & Health Care - Biotechnology & Pharmaceuticals Industry (Abstract] Food & Health Care - Biotechnology & Pharmaceuticals Industry (Abstract] Food & Health Care - Biotechnology & Pharmaceuticals Industry (Abstract] Food & Health Care - Biotechnology & Pharmaceuticals Industry (Abstract] Food & Health Care - Biotechnology & Pharmaceuticals Industry (Abstract] Food & Health Care - Biotechnology & Pharmaceuticals Industry (Abstract] Food & Health Care - Biotechnology & Pharmaceuticals Industry (Abstract] Food & Health Care - Biotechnology & Pharmaceuticals Industry (Abstract] Food & Health Care - Biotechnology & Pharmaceuticals Industry (Abstract] Food & Health Care - Biotechnology & Pharmaceuticals Industry (Abstract] Food & Health Care - Biotechnology & Pharmaceuticals Industry (Abstract) Food & Health Care - Biotechno	Food & Beverage - Non-Alco	oholic Beverages (FB-NB)						
Food & Beverage - Tobacco (FB-TB) Health Care - Biotechnology & Pharmaceuticals (HC-BP) Biotechnology & Pharmaceuticals Industry [Abstract] Sefety of Clinical Trial Participants Disclosure [Abstract] Safety of Clinical Trial Participants Safety of Clinical Trial Pa	Food & Beverage - Process	ed Foods (FB-PF)						
Health Care - Biotechnology & Pharmaceuticals (HC-BP) Biotechnology & Pharmaceuticals Industry [Abstract] Biotechnology & Pharmaceuticals Industry, Accounting Metrics [Abstract] Safety of Clinical Trial Participants Disclosure [Abstract] Biotechnology & Pharmaceuticals Industry, Accounting Metrics [Abstract] Biotechnology & Hores Disclosure [Abstract] Biotechnology & HC-BP-210a.3 [Abstract] Biotechnology & Arcess to Medicines Disclosure [Abstract] Biotechnology & Prioring Disclosure [Abstract] Biotechnology & Pharmaceuticals Industry Chinkbase Information System ID: sasb-pre	Food & Beverage - Restaur	ants (FB-RN)						
Biotechnology & Pharmaceuticals Industry [Abstract] Biotechnology & Pharmaceuticals Industry, Accounting Metrics [Abstract] Safety of Clinical Trial Participants Disclosure [Abstract] Safety of Clinical Trial Participants Disclosure [Abstract] Safety of Clinical Trial Participants Disclosure [Abstract] Sab-presentation.xml	Food & Beverage - Tobacco	(FB-TB)						
Image: Second	Health Care - Biotechnology	/ & Pharmaceuticals (HC-B	P)					
Safety of Clinical Trial Participants Disclosure [Abstract] 1 sasb-presentation.xml Image: Safety of Clinical Trial Participants Disclosure [Abstract] 1 sasb-presentation.xml Image: Safety of Clinical Trial Participants Disclosure [Abstract] 1 sasb-presentation.xml Image: Safety of Clinical Trial Participants Disclosure [Abstract] 1 sasb-presentation.xml Image: Safety of Clinical Trial Participants Disclosure [Abstract] 2 sasb-presentation.xml Image: Safety Of Clinical Trial Participants Disclosure [Abstract] 2 sasb-presentation.xml Image: Safety Of Clinical Trial Participants Disclosure [Abstract] 3 sasb-presentation.xml Image: Safety Of Clinical Trial Participants Disclosure [Abstract] 3 sasb-presentation.xml Image: Safety Of Clinical Trial Participants Disclosure [Abstract] 3 sasb-presentation.xml Image: Safety Of Clinical Trial Participants 4 sasb-presentation.xml Image: Safety Of Clinical Trial Participants 4 sasb-presentation.xml Image: Safety Of Clinical Trial Participants 4 sasb-presentation.xml Image: Safety Of Clinical Trial Participants 1 sasb-presentation.xml Image: Safety Of Clinical Trial Participants 1 sasb-presentation.	- 💦 🕞 Biotechnology & Pha	armaceuticals Industry [Ab	stract]					
Image: Big HC-BP-210a.1 [Abstract] 1 sasb-presentation.xml Image: Big HC-BP-210a.2 [Abstract] 2 sasb-presentation.xml Image: Big HC-BP-210a.3 [Abstract] 3 sasb-presentation.xml Image: Big HC-BP-210a.3 [Abstract] 4 sasb-presentation.xml Image: Big HC-BP-210a.3 [Abstract] <	🖶 💫 🕞 Biotechnology &	Pharmaceuticals Industry	, Accounting Metrics [Abst	ract]		1 sasb-presentation.xml		
Image: Big	🚊 📩 👫 Safety of Cli	inical Trial Participants Dis	closure [Abstract]			1 sasb-presentation.xml		
Linkbase Information System ID: sasb-presentation.xml Linkbase Information Linkbase Information						1 sasb-presentation.xml		
Image: Second Struct 2 sasb-presentation.xml Image: Second Struct 3 sasb-presentation.xml Image: Second Struct 3 sasb-presentation.xml Image: Second Struct 4 sasb-presentation.xml Image: Second Struct 4 sasb-presentation.xml Image: Second Struct 4 sasb-presentation.xml Image: Second Struct 1 1 1						2 sasb-presentation.xml		
Affordability & Pricing Disclosure [Abstract] 3 sasb-presentation.xml Druo Safety Disclosure [Abstract] 4 sasb-presentation.xml Clink Role: 79 1 sasb-presentation.xml Linkbase Information 1 sasb-presentation.xml System ID: sasb-presentation.xml						3 sasb-presentation.xml		
Linkbase Information System ID: sasb-presentation.xml						2 sasb-presentation.xml		
Linkbase Information System ID: sasb-presentation.xml			tract]			3 sasb-presentation.xml		
Linkbase Information L: 0 System ID: sasb-presentation.xml	🖶 🔨 💽 Drug Safetv	Disclosure [Abstract]				4 sasb-presentation.xml		~
System ID: sasb-presentation.xml	Role: 79						4H1 4H	1 🗣
System ID: sasb-presentation.xml	pase Information							0 /
	em ID: sasb-presentation.xm	nl					~	Č.
Locator Arc XI ink Decl.								
-Locator of Parent Link								



© SASB



Accounting for a Sustainable Future